# Secure your home in style.

0

LARSON

## Steel Storm

- Heavy-duty 1" x 2", 16-gauge steel frame
- Three 7" forged hinges
- Interchangeable tempered safety glass and fiberglass insect screen (Self-Storing 987300 and Provincial 987500 have built-in screen and operating sash)
- Reinforced steel kick panel (select models)
- Anti-Removal System with vault pin behind hinge
- Durable pneumatic closer and wind chain
- Aluminum mounting rails with full weatherstrip
- Powder coated maintenance free finish

#### **FULL-VIEW SERIES**





Picture Glass/Screen 981100

Self-Storing One Lite Glass/Screen 987300 987280

### NATURE SERIES



Pine Cone 981144 Cattail 981145

### **VICTORIAN SERIES**



985125

981142

### **CRAFTSMAN SERIES**

985115



N SENIE	,		
	i	SELF- STORING	
			-
River Bend 980178		Provincial 187500	

Craftsman Series				
WIDTHS: 32", 36" HEIGHTS: 79½"–81"	Standard Colors	Speckled Colors		
Town Square 980175				
River Bend 980178				
Provincial 987500				
* Add \$ for (	)il Rubbed Br	0070		

HANDLE SELECTION Universal Lockset with

**Full-View Series** 

HEIGHTS: 791/2"-81"

WIDTHS: 32", 36"

Picture 981100

One Lite 987280

\* Add \$\_

Self-Storing 987300



Bronze

Standard Colors

\_\_\_\_ for Oil Rubbed Bronze

Speckled

Colors

	Black	White	Bronze	Desert Beige	Pasta	Sandal
	SPECK	LED				
)	Clay Pot	Java	Jade	Pearl	Moondust	Speckled Bronze

FIXED

**GLASS** 

Interchangeable Screen

**STANDARD COLORS** 

Fiberglass

Screen

HANDLE

SET

**CUSTOM SIZES** 

#### Add \$ per sq. ft.

- Specify opening size when ordering
- · Manufactured to fit opening size specified
- Indicate hinge side when ordering
- Lead time: 3-4 weeks

Provincial

CUSTOM Full-View Series	Width Range	Height Range
Picture One Lite Self-Storing	27" to 42"	76" to 96"
CUSTOM Nature Series		
Aspen Pine Cone Cattail	30" to 42"	76" to 96"
CUSTOM Victorian Series		
Grand Era Estate	32" to 42"	76" to 96"
CUSTOM Craftsman Series		
Town Square River Bend	30" to 42"	76" to 96"

26" to 36"

76" to 96"

Nature Series		
WIDTHS: 32", 36" HEIGHTS: 79½"–81"	Standard Colors	Speckled Colors
Aspen 981142		
Pine Cone 981144		
Cattail 981145		

\* Add \$ for Oil Rubbed Bronze

Victorian Series			
WIDTHS: 32", 36" HEIGHTS: 79½"–81"	Standard Colors	Speckled Colors	
Grand Era 985125			
Estate 985115			
* Add \$ for	Oil Rubbed Bro	nze	

Craftsman Series			
WIDTHS: 32", 36" HEIGHTS: 79½"–81"	Standard Colors	Speckled Colors	
Town Square 980175			
River Bend 980178			
Provincial 987500			
* Add \$ for 0	Dil Rubbed Bro	onze	

2 **OPTIONS:** See page 6 for complete list of available options.

## Security Screen and Storm

SELF-STORING **GLASS** Screen

- Heavy-duty 1" x 2", 16-gauge steel frame
- Three 7-inch forged hinges
- Stainless steel screen with two 90° bends for added strength
- · Self-storing tempered safety glass
- Anti-Removal System with vault pin behind hinge
- Durable pneumatic closer and wind chain
- Aluminum mounting rails with full weatherstrip
- Powder coated maintenance free finish
- Reinforced lock box accepts most standard deadbolts and handles: sold separately

### **FUSION SERIES**





986823

Bradford 986880



Barrington 986818


Sonoma

986800

Somerset 986801

**OPTIONS:** See page 6 for complete list of available options.





Standard

Colors

Brown

MAIL SLOTS AVAILABLE - Sold Separately

Speckled

Colors

**Fusion Series** 

WIDTHS: 32", 36" HEIGHTS: 791/2"-81"

Bradford 986880

Sonoma 986800

Amesbury 986823

Barrington 986818 Somerset 986801

HEIGHTS: 791/2"-81"

HARDWARE - Sold Separately

Bradford 986880

WIDTH: 34"



### **CUSTOM SIZES** Add \$ per sq. ft.

- · Specify opening size when ordering
- Manufactured to fit opening size specified
- Indicate hinge side when ordering
- Lead time: 3-4 weeks

CUSTOM Fusion Series	Width Range	Height Range
Fusion Series	30" to 36"	76" to 84"

## Security Storm

- Heavy-duty 1" x 2", 16-gauge steel frame
- Three 7-inch forged hinges
- · Interchangeable tempered safety glass and fiberglass insect screen
- Anti-Removal System with vault pin behind hinge for extra security
- Durable pneumatic closer and wind chain
- Aluminum mounting rails with full weatherstrip
- Powder coated maintenance free finish

### **OLD WORLD**

### **SOUTHWESTERN**





Belleza 982128

## Dakota 983130

### **TRADITIONAL SERIES**

982147

984102



Autumn Leaf

984103

Clearwater 984101




Simplicity 984122

Tapestry 984108

### **DESIGNER SERIES**

Marquis 984109



Sinouelle	
980118	

Double key cylinc available, sold se	
T	<b>7</b>

HANDLE SELECTION

Universal Lockset with

Deadbolt and Pick Guard

5 -Pewter

Oil-Rubbed Bronze'

Old World Series		
WIDTH: 36" Heights: 79½"–81"	Standard Colors	Speckled Colors
Belleza 982128		
Palazzo 982147		
Southwestern Sei WIDTH: 36" HEIGHTS: 79½"–81"	ries	
Dakota 983130		
* Add \$ for (	Dil Rubbed Bro	onze

WIDTHS: 32", 36" HEIGHTS: 79½"–81"	Standard Colors	Speckled Colors
Clearwater 984101		
Bird-of-Paradise 984102		
Autumn Leaf 984103		
Tapestry 984108		
Marquis 984109		
Simplicity 984122		

### **STANDARD COLORS**

Steel

Bars



FIXED

GLASS

Interchangeable Screen

Fiberglass

Screen

HANDLE

SET

## **CUSTOM SIZES**

#### Add \$ per sq. ft.

· Specify opening size when ordering

- Manufactured to fit opening size specified
- Indicate hinge side when ordering

Lead time: 3-4 weeks •

CUSTOM Old World Series	Width Range	Height Range
Belleza Palazzo	34" to 42"	76" to 96"
	-	

CUSTOM Southwestern Series				
Dakota	30" to 42"	76" to 96"		
CUSTOM Traditional Series				
Clearwater Autumn Leaf Tapestry Marquis Simplicity	30" to 42"	76" to 96"		
CUSTOM				

### Designer Series

Designer Series		
WIDTHS: 32", 36" HEIGHTS: 79½"–81"	Standard Colors	Speckled Colors
Silhouette 980118		
Divided Lite 980123		

\* Add \$\_\_\_\_\_ for Oil Rubbed Bronze

Brass

HEIGHTS: 79½"-81"		
Dakota 983130		
* Add \$ for Oil	Rubbed Bro	
<b>Traditional Series</b>		
WIDTHS: 32", 36"	Standard	

for Oil Rubbed Bronze \* Add \$

## Security Storm

- Heavy-duty 1" x 2", 16-gauge steel frame
- Two forged hinges
- Tempered safety glass
- Anti-Removal System with vault pin behind hinge
- Heavy duty pneumatic closer and windchain
- Reinforced lock box accepts most standard deadbolts and knobs: sold separately

### **GUARDSMAN SERIES**






Courtyard 920-20

Garden View 920-21

- Heavy-duty steel construction
- Tamper resistant hinges
- Interchangeable tempered safety glass and fiberglass screen
- Powder coated maintenance free finish
- One-way screws
- Heavy duty pneumatic closer
- Reinforced lock box accepts most standard deadbolts and knobs: sold separately



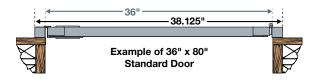


Matrix 920-26 **1"x 2" frame** 

Laramie 920-25 **1"x1" frame** 

### Measuring Guide

Tube steel hinge and latch rails for surface mounting.









Guardsman Series	Black White
WIDTHS: 32", 34" 36" HEIGHTS: 80"–81"	
Courtyard 920-20	
Garden View 920-21	

Screen not included Lead time: 3–4 weeks Optional half screen for top or bottom vent \$

HARDWARE SOLD SEPARATELY

#### **STANDARD COLORS**



Matrix 920-26	Black White
WIDTHS: 32", 36" Heights: 80"–81"	
Laramie 920-25	
WIDTHS: 32", 34" 36" Heights: 80"–81"	

Lead time: 3-4 weeks

HARDWARE SOLD SEPARATELY





- Heavy-duty 1" x 2", 16-gauge steel frame
- Three 7" forged hinges
- Steel mesh screen provides security plus ventilation
- Reinforced steel kick panel
- Anti-Removal System with vault pin behind hinge for extra security
- Durable pneumatic closer and wind chain
- Aluminum mounting rails with full weatherstrip
- Powder coated maintenance free finish



HANDLE SELECTION Universal Lockset with

Deadbolt and Pick Guard

Oil-Rubbed Bronze\*

Full-View Series			
WIDTHS: 32", 36" Heights: 79½"–81"	Standard Colors	Speckled Colors	
Twin Screen 987200			

\_\_\_\_ for Oil Rubbed Bronze \* Add \$

STANE	DARD C	OLORS			
Black	White	Bronze	Desert Beige	Pasta	Sandal
SPEC	<b>KLED</b>				
Clay Pot	Java	Jade	Pearl	Moondust	Speckled Bronze
		СТС	NR.4 (	2176	-0-

#### CUSIOM SIZES Add \$ per sq. ft.

- Specify opening size and hinge side when ordering
- Manufactured to fit opening size specified
- Lead time: 3-4 weeks

CUSTOM	Width Range	Height Range
Twin Screen	27" to 36"	76" to 96"



987200

### **STEEL DOOR OPTIONS**

SERIES	AVAILABLE OPTIONS	ADD TO PRICE OF DOOR
	Charcoal Aluminum Screen: Self-Storing, Picture, One Lite	
	Pet Screen: Picture, One Lite	
<b>ULL-VIEW SERIES</b>	French Door	single door X2
	Oil-Rubbed Bronze Lever	
	Double Keyed Cylinder	
	Charcoal Aluminum Screen	
	Copper Screen	
	Pet Screen	
NATURE SERIES	Tinted Glass	
	French Door	single door X2
	Oil-Rubbed Bronze Lever	
	Double Keyed Cylinder	
	Charcoal Aluminum Screen: Estate	
	Charcoal Aluminum Screen: Grand Era	
VICTORIAN SERIES	French Door	single door <b>X2</b>
	Oil-Rubbed Bronze Lever	
	Double Keyed Cylinder	
	Charcoal Aluminum Screen	
	Pet Screen: Town Square, River Bend	
CRAFTSMAN SERIES	French Door	single door <b>X2</b>
	Oil-Rubbed Bronze Lever	
	Double Keyed Cylinder	

SERIES	AVAILABLE OPTIONS	ADD TO PRICE OF DOOR
FUSION SERIES	Mail Slots	
FUSION SERIES	French Door	single door <b>X2</b>
	Charcoal Aluminum Screen	
	Copper Screen	
OLD WORLD SERIES	Tinted Glass	
	French Door	single door <b>X2</b>
	Oil-Rubbed Bronze Lever	
	Double Keyed Cylinder	
	Charcoal Aluminum Screen	
	Mail Slots	
SOUTHWESTERN	French Door	single door <b>X2</b>
	Oil-Rubbed Bronze Lever	
	Double Keyed Cylinder	
	Charcoal Aluminum Screen	
	Self-Storing Glass: Marquis	
TRADITIONAL SERIES	Mail Slots (Center Frieze models)	
TRADITIONAL SERIES	French Door	single door <b>X2</b>
	Oil-Rubbed Bronze Lever	
	Double Keyed Cylinder	
	Charcoal Aluminum Screen	
	Pet Screen	
DESIGNER SERIES	French Door	single door <b>X2</b>
	Oil-Rubbed Bronze Lever	
	Double Keyed Cylinder	

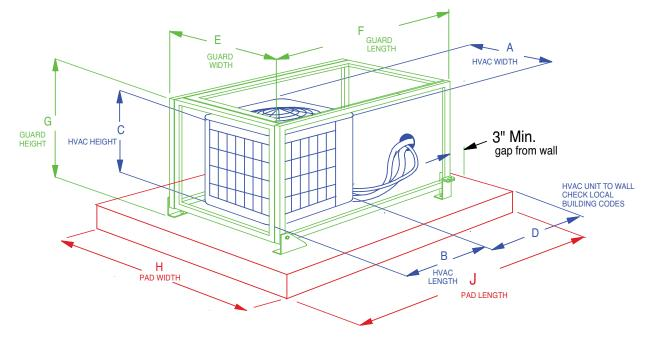
## **Steel Products**



## **HVAC Guard**

- Fully welded frame construction
- 16-gauge tubular steel
- Expanded metal; powder coated finish
- Double pivoting system for easy access
- Easy assembly
- Accepts padlocks (sold separately)

HVAC GUARD 3-SIDED CONFIGURATION PROTECTS AC UNIT AND MECHANICAL LINES



\*NOTE: Verify that Guard width (E) and Guard Length (F) do not exceed existing pad measurements (H) and (J).



Bronze


AG BASE (OPTIONAL)	BASE SIZE
<ul> <li>Pre-formed, roto-molded</li> <li>Reinforced interior accepts water or sand for an additional 200 lbs. of weight</li> </ul>	45" x 45"

## **Steel Products**



### Window Guard Standard

- Window Security Bar
- Widths from 10" to 40"
- Heavy duty gauge steel frame
- Welded security bars
- Installation holes pre drilled



### Window Guard Deluxe

### Window Security Bar

- Widths from 10" to 40"
- Heavy duty gauge steel frame
- Expanded security metal mesh
- Inside deadbolt lock included
- Installation holes pre drilled
- Hinges welded to frame
- Determine hinge location when ordering

### Specify opening size when ordering:

Minimum–Maximum width: 10" to 40"

Minimum–Maximum height: 10" to 70"

### Indicate mounting application:

- Inside window opening
- Overlap window opening



#### Deluxe (Interior View)



MODEL		RETAIL
WGS Standard	United opening inches less than 86	
	Greater than 86 united opening inches Call for pricing	
WGD Deluxe	United opening inches less than 86	
	Greater than 86 united opening inches Call for pricing	



### **Folding Security Gate**

- Adjusts to openings up to 48 in. wide 12 – 52 in. width 79 in. height
- Sturdy construction
- Baked-on powder coat finish
- Reinforced rivets

Standard

- Hinged to swing out
- Accepts padlocks (sold separately)



MODEL			RETAIL
915-48 Folding Security Gate	Black	Fits openings WIDTHS: 12"–52" HEIGHT: 79"	

### WARRANTY DETAIL Applies to original purchaser of door only; covers manufacturer's defects only.

WARRANTY	LIMITED LIFETIME FRAME WARRANTY During the life of the door, Larson Manufacturing Company will warranty all manufacturer's defects. A nominal processing fee may apply.
	ONE YEAR FINISH WARRANTY covers door finish.

DOOR FRAME AND HINGES: LARSON<sup>®</sup> warrants the door frame and mounting rails to be free from defects in manufacturing, materials, or workmanship, under normal use, for the period stated above.

COMPONENTS: LARSON<sup>®</sup> warrants the components of the door including handle sets (if applicable), window sash, screen frame, retainer clips, closers, to be free from defects in manufacturing, materials, and workmanship for a period of one year from the date of original retail purchase.

#### STORM DOOR WARRANTY LIMITATIONS:

- Warranty only applies to original homeowners of owner-occupied residential properties and covers manufacturer's defects.
- Modification of door will void warranty.
- Damage or breakage to the screen/glass insert is not covered under warranty.
- Acts of nature including wind damage and flooding are not covered under warranty.
- Damages resulting from improper installation or misuse are not covered under the warranty.
- Labor cost, reinstallation fees are not covered under warranty.
- Water damage due to lack of rain diversion or structural overhang is not covered under warranty.
- Certain coastal applications, chemicals or airborne pollutants such as salt or acid rain are not covered under warranty.
- Your exclusive remedy is limited to the repair and replacement of the defective product.